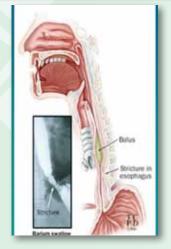
BRISTOL, TN April 20-21, 2013

1.2 ASHA CEUs INCLUDEL

Comprehensive **Dysphagia Interventions:**

The Esophagus, Acid Reflux Disease, Oral Hygiene and Free Water

SEMINAR DESCRIPTION



SPEAKER

Tom Franceschini

MS, CCC-SLP

Swallowing doesn't end at the pharynx. As such, comprehensive dysphagia interventions cannot consist solely of muscle exercises, maneuvers, compensatory postures, and diet modifications. To ensure the highest quality of care is achieved, dysphagia clinicians must consider other factors that contribute to swallowing difficulties, such as esophageal abnormalities, acid reflux disease, and pharmacology. Presented by and for the clinician in the real-world setting, this clinically relevant seminar will cover in depth:

- Esophageal Screenings and the Role of the SLP
- Acid Reflux Disease and LPR in Adults and Children
- Drug-Induced Dysphagia
- Model for Pneumonia Risk and Prevention
- Free Water Protocols
- Oral Hygiene Programs
- Xerostomia

Participants will be empowered to develop a more complete intervention model for treating dysphagic patients while still maintaining current standards of practice. Participants will understand the larger role they can play in treating and preventing aspiration pneumonia and acid reflux disease. They will leave feeling more comfortable when working with gastroenterologists, ENTs and referring physicians. The ultimate goal of this seminar is to improve the quality of care of patients through a more comprehensive model of service delivery. Over 98% of past participants would recommend this seminar to a colleague.

SPEAKER



By far. the most dynamic and interesting speaker I have had the privilege of hearing."

Tom Franceschini, MS, CCC-SLP, is a highly sought-after speaker on the topic of Dysphagia Management, having educated thousands of Speech-Language Pathologists, Nurses and other healthcare professionals throughout North America and Europe. With 30 years in the field, Tom has accumulated a high level of experience in all areas of medical speech pathology and continues to pursue a special interest in the esophageal stage of the swallow, and how this impacts swallowing disabilities and voice disorders.

Tom is nationally known for the role he has played in the development of the Free Water Protocol, and he routinely provides consultation to hospitals and other institutions on establishing heartburn and swallowing disorders centers, on developing free water protocols, and on implementing oral hygiene programs. Currently, Tom is a practicing clinician at Scott & White Healthcare in Killeen, TX.

Speaker Disclosure:

Employer: Scott & White Healthcare, Temple, Texas.

Financial — Author of online CEU courses by Northern Speech Services; receives royalty payments. Financial — Member of Speakers' Bureau, Sage Products, Inc; receives speaking fees. Nonfinancial — None.



A 30-year history of providing quality continuing education programs.



BRISTOL, TN/VA April 20-21, 2013

Continuing Education Seminars For Speech-Language Pathologists

NASHVILLE, TN April 13-14, 2013





Tracheostomy **Tubes and Ventilators:**

What the Speech-Language Pathologist Needs To Know About Communication and Swallowing



Prsrt Std. U.S. Postage PAID Northern Speech Services

liso see

over 20 additional CE Events across the country, including St Louis, Charleston, and San Francisco. Visit www.northernspeech.com

SAVE!! ...up to \$40 with our group tuition rates - see inside

NASHVILLE, TN April 13-14, 2013

ASHA CEUs

Tracheostomy **Tubes and Ventilators:**

What the Speech-Language Pathologist **Needs To Know About Communication** and Swallowing

Learn:

- How respiratory cycles influence swallowing
- How lung volume affects swallowing
- Risk factors for aspiration for patients with trachs/vents
- How subglottic air pressure influences the swallow

PLUS! Hands on lab sessions with a ventilator, trachs and speaking valves.

Printed in the USA



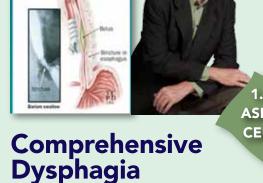
Learn

radiology / gastroenterology

Tom Franceschini,

BRISTOL, TN/VA April 20-21, 2013

1.0 ASHA CEUs



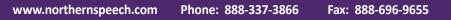
Interventions: The

Free Water

Esophagus, Acid Reflux

Disease, Oral Hygiene and

Sponsor: Northern Speech Services





Sponsored by

888.337.3866 www.northernspeech.com

BRISTOL, TN/VA April 20-21, 2013

Comprehensive Dysphagia Interventions:

The Esophagus, Acid Reflux Disease, Oral Hygiene and Free Water

Over 98% of past participants would recommend this seminar to a colleague.

Esophageal abnormalities and when to refer to

Etiology, symptoms, and management of Acid Reflux Disease

When to recommend and how to implement free water protocols

• Your role in coordinating oral hygiene programs ASHA



NASHVILLE, TN April 13-14, 2013

1.0 ASHA CEUS INCLUDED

Tracheostomy **Tubes and Ventilators:**

What the Speech-Language Pathologist Needs To Know About Communication and Swallowing

SEMINAR DESCRIPTION

SPEAKERS

Roxann Diez Gross, PhD. CCC-SLP

Lyndsi E.Yarkosky, BS, RRT

TOPICS COVERED

- Updated information on speaking valves
- Updated information on trach tubes
- Methods to re-establish airflow to upper airway
- Mechanical ventilation and in-line placemen
- Speaking valve placement and management
- Research on subglottic air pressure
- Trach tubes and swallowing

Presented by a Speech-Language Pathologist and a Respiratory Therapist, this seminar will examine factors that affect communication and swallowing performance for adult and pediatric patients with tracheostomy tubes with and without mechanical ventilation. This seminar begins with the basics for clinicians new to this patient population. For the more experienced clinician (explained in terms that all will understand) this seminar also addresses the current state of the science in management of the tracheostomy- and ventilator-dependent patient.

This seminar will feature hands-on lab sessions with a ventilator, trachs, and speaking valves allowing participants ample time to handle various devices and ask questions. The characteristics, advantages, and disadvantages of specific tracheostomy tubes and speaking valves will be explained to ensure best practice. SLP "must knows" related to patients on mechanical ventilation will be covered as well as issues related to secretion management. Methods to re-establish airflow to the upper airway will be discussed and demonstrated. In addition, the role of subglottic air pressure for safe swallow will be explained. Assessment procedures, treatment planning and implementation, as well as trach troubleshooting techniques will be presented. Diagnostic groups discussed will include head & neck cancer, COPD and others.



Roxann Diez Gross, PhD, CCC-SLP, is a leading expert, accomplished researcher, and frequently invited international lecturer on tracheostomy-dependent patients. Dr. Diez Gross is the Director of Research at The Children's Institute in Pittsburgh, PA. Prior to this position, she was the Director of the Swallowing Disorders Center at the University of Pittsburgh Medical Center. She is also an adjunct assistant professor in the Department of Communication Science and Disorders at the University of Pittsburgh.

Speaker Disclosure: — None. *Nonfinancial* — None.



Lyndsi E. Yarkosky, BS, RRT, is a registered respiratory therapist who serves as the primary, nultidisciplinary staff educator of respiratory care at The Children's Institute of Pittsburgh. She also provides education to families in the areas of ventilator management, tracheostomy care, suctioning, and handling emergency situations in the home. She has a wide variety of experience including neonatal intensive care, adult critical care, and in-patient pediatric rehabilitation. In addition to her clinical duties, Lyndsi is also an Adjunct Instructor at the University of Pittsburgh.

Speaker Disclosure:

NASHVILLE, TN April 13-14, 2013





Tracheostomy **Tubes and Ventilators:**

What the Speech-Language Pathologist Needs To Know About Communication and Swallowing

SEMINAR LOCATION

Skyline Medical Center

Auditorium A, Lower Level 3441 Dickerson Pike Nashville, TN 37207

Phone: 615-769-2000

Parking: Free in main hospital lot.

Nearby Accommodations:

Courtyard Marriott at Opryland 125 Music City Circle Nashville, TN 37214 **Phone:** 615-882-9133

The Courtyard is near Opryland and is 5.5 miles from the Medical Center. An airport shuttle may be available thru the Courtyard. Please inquire with the hotel as to availability and costs.

The below budget hotels are less than I mile from Skyline. Mention Skyline Medical Center for possible discounts.

- Super 8 Nashville: 615-226-1897
- Days Inn Nashville North: 615-228-3421

ACCREDITATION



Northern Speech Services is approved by the Continuing Education Board of the American Speech-Language-Hearing Association (ASHA) to provide continuing education activities in speech-language patholog

and audiology. See course information for number of ASHA CEUs. instructional level and content area. ASHA CE Provider approve does not imply endorsement of course content, specific products or clinical procedures

PRICE: \$299.00 2 or more \$279.00 5 or more \$259.00 **REGISTER EARLY** -SPACE IS LIMITED

1.0 ASHA

CEUs

Late Fee: Add \$20 if registering less than two weeks prior to seminar.

SEMINAR OBJECTIVES

At seminar conclusion, participants will be able to:

- I. Identify various tracheostomy tubes and be able to discuss their impact on speech and swallowing.
- Describe basic swallowing function in relation to individuals who have tracheostomy tubes and/or who are on mechanical ventilation.
- 3. Outline mechanical ventilation and in-line placement
- 4. State the role and importance of subglottic air pressure and upper airway airflow.
- 5. Identify respiratory factors that have a negative impact on swallowing and weaning.
- 6. Discuss how one-way speaking valves can improve swallowing function.

Intended Audience:

Speech-Language Pathologists and other interested professionals who treat acheostomy- and ventilator-dependent patients. LEVEL: Intermediate.

This course is offered for **<u>1.0</u>** ASHA CEUs Intermediate level, Professional area)

SEMINAR OUTLINE

DAY ONE			
7:30-7:50	Check In and Onsite Registration (Coffee and Tea)		
7:55-8:00	General Seminar Information		
8:00-8:30	Review of Head and Neck Anatomy Related to Respiratory Function and Trachs and Vents		
8:30-10:00	Update on Tracheostomy Tubes • Purpose • Types • Application Process		
10:00-10:15	Break		
10:15-11:45	Update on Speaking Valves Purpose Types Placement Management Methods To Re-Establish Airflow to Upper Airway 		
11:45-12:45	Lunch on Own		
12:45-1:30	Trach Demonstration		
1:30-2:15	Subglottic Pressure Theory To Improve Swallow Function		
2:15-2:30	Break		
2:30-4:00	Subglottic Pressure Theory continued		
4:00	Adjourn and Sign Out		

DAY TWO

7:30-7:55 7:55-8:00 8:00-10:00	 Sign In (Coffee and Tea) General Seminar Information Mechanical Ventilation and Weaning What the SLP Needs To Know from the Respiratory Therapist In-Line Speaking Valve Placement 		
10:00-10:15	Break		
10:15-11:15	Ventilator Demonstration		
11:15-12:00	 Integrating Important Pulmonary and Respiratory Concepts into Daily Management and Treatment COPD and Parkinson's Disease: Special Considerations Are We Doing Respiratory-Based Therapy Without Realizing It? Case Studies To Improve Troubleshooting and Problem-Solving Skills Future Directions 		
12:00	Adjourn, Sign Out and Certificates		

SEMINAR REGISTRATION FORM

Register Online: www.northernspeech.com/seminars

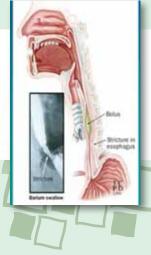
BRISTOL, TN/VA

NASHVILLE, TN

APRIL 13-14, 2013 APRIL 20-21, 2013					
Tracheostomy Tubes & Ventilators (#2172) Comprehensive Dysphagia Interventions (#2174)					
SPACE IS LIMITED AND REGISTRATION MUST BE CONFIRMED BY CREDIT CARD, CHECK OR PURCHASE ORDER. (Make check payable to NSS .)					
PLEASE PRINT					
Seminar # Seminar Date					
Seminar Title					
Seminar Location					
Name of Registrant					
ASHA Account Number					
State License Number					
Discipline required for CEU processing $lacksquare$ SLP					
Other (please specify)					
Home Address					
Work Facility Name & Address					
Please indicate numbers where you can be reached if necessary					
Phone: Work ()					
Home ()					
Cell ()					
Email Address					
Tuition Amount					
Credit Card #					
(Visa, MC, Amerx, Discover)					
Expiration Date CV #* *CV# is the last 3 digits on the signature panel of Visa/MC/Discover • 4 digit # above card # on front of Amx					
Card Holder's Name					
Card Holder's Signature					
Card Holder's Address					
Purchase Order #					
PO Issued From					
PO Contact Phone #					
Check Issued From (Printed in the USA					

Mail Registration To: NSS, P.O. Box 1247, Gaylord, MI 49734 or Call: 888.337.3866 Fax: 888.696.9655 email: info@northernspeech.com

BRISTOL, TN/VA APRIL 20-21, 2013



Comprehensive Dysphagia Interventions:

The Esophagus, Acid Reflux Disease, Oral Hygiene and Free Water

PRICE: \$299.00 2 or more \$279.00

5 or more \$259.00 **REGISTER EARLY** -SPACE IS LIMITED

Late Fee: Add \$20 if registering less than two weeks prior to seminar.

SEMINAR LOCATION

Bristol Regional Medical Center

Conference Center – Walnut Room I Medical Park Blvd Bristol, TN 37620

Phone: 423-844-1121

Parking: Free. Use main hospital lot.

Accommodations:

Hampton Inn Bristol 3299 West State Street Bristol, TN 37620 **Phone:** 423-764-3600

The Hampton Inn is 0.2 miles from the Medical Center. Request the Wellmont Health System rate of \$79. The Hampton Inn controls the number of rooms available at this rate.

SEMINAR OBJECTIVES

At seminar conclusion, participants will be able to

- I. Describe the anatomy and physiology of the esophagus and understand how swallowing and voice disorders occur from disorders of the esophagus.
- 2. Explain Laryngeal-Pharyngeal Reflux and its role in voice disorders.
- 3. State diagnostic and treatment options for patients with LPR and Acid Reflux Disease
- 4. State the differences in the various symptoms of LPR and Acid Reflux Disease as seen in infants, children, teenagers and adults.
- 5. Explain the theoretical basis behind the free water protocol.
- 6. Identify and discuss patients who can benefit from the protocol.
- 7. State the risks and costs of dehydration in the elderly population.
- 8. List the rules of the free water protocol.
- 9. Explain how the colonization of oral pathogens contributes to aspiration pneumonia.
- 10. List components of a comprehensive oral care program.
- 11. List two medications that can adversely affect swallow behavior.



ACCREDITATION

Northern Speech Services is approved by the Continuing Education Board of the American Speech-Language-Hearin Association (ASHA) to provide continuing education activities

and audiology. See course information for number of ASHA CEUs, instructional level and content area. ASHA CE Provider approva does not imply endorsement of course content, specific products or clinical procedures.

This course is offered for <u>1.2</u> ASHA CEUs (Intermediate level, Professional area).

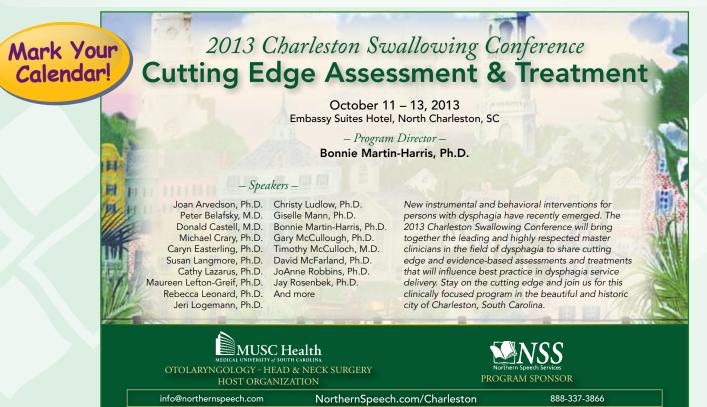
Intended Audience: Speech-Language Pathologists in clinical practice who evaluate and treat clients with dysphagia. Level: Intermediate.



SEMINAR OUTLINE



DAY ONE	- SATURDAY	DAYTWO	D - SUNDAY	
:30-7:50	Check In and Onsite Registration (Coffee and Tea)	7:30-7:55	Sign In (Coffee and Tea)	
:55-8:00 :00-9:00	General Seminar Information PART I: Conflicts in Dysphagia • Where have we been and where are we going?	8:00-9:00	PART IV: Acid Reflux Disease and LPR in Infants & Children • Symptoms • Asthma and Acid Reflux Disease in the	
:00-10:00	 Anatomy and Physiology of the Esophagus Role of the SLP in Esophageal Screening and Referral Guidelines 		 Pediatric Population Referral Guidelines for Acid Reflux Disease in the Pediatric Population 	
	Esophageal Disorders and Management Considerations	9:00-10:00	PART V: Predictors of Aspiration Pneumonia	
0:00-10:15	:00-10:15 Break		 The Langmore et al Study of 1998 A Model for Pneumonia Risk and Prevention 	
0:15-10:45	Esophageal Considerations (continued)		Study Implications and Treatment and Management	
	PART III: Acid Reflux Disease and Laryngeal- Pharyngeal Reflux (LPR) in Adults	10:00-10:15	Break	
	 Etiology and Pathophysiology of Acid Reflux Disease Oral, Laryngeal, Otological and Pulmonary Symptoms of Acid Reflux Disease and LPR 	10:15-11:30	PART VI: The History and Development of the Free Water Protocol • Human Physiology and Water	
2:00-1:00	Lunch on Own		The Development of the Protocol	
:00-3:00	Acid Reflux Disease and LPR (continued) Screening and Assessment 		 Criteria for Use of the Free Water Protocol The Supporting Research for the Protocol 	
	Radiographic Evaluation and Interpretation	11:30-11:45	Break	
:00-3:15 :15-4:30	• Developing a Plan of Care Break Acid Reflux Disease and LPR (continued)	11:45-12:45	 PART VII: Oral Hygiene Programs Colonization of Oral Pathogens Oral Care Interventions Comprehensive Oral Care Protocol 	
:30	 Management Options Counseling Medications Surgical Interventions 		 PART VIII: Xerostomia Anatomy and Saliva Production Common Signs and Symptoms of Xerostomia Management Options 	
.50	Adjourn and Sign Out	1:30	Adjourn, Sign Out and Certificates	



View all seminars: www.northernspeech.com/seminars